# USB3.0 CCD CAMERA

# **ARTCAM-KAI-USB3 Series**

# **INSTRUCTION BOOKLET**

29.0 M pixels	ARTCAM-2900KAI-USB3 Series
16.0M pixels	ARTCAM-1600KAI-USB3 Series
8.0 M pixels	ARTCAM-810KAI-USB3 Series
4.0M pixels	ARTCAM-410KAI-USB3 Series
2.0 M pixels	ARTCAM-210KAI-USB3 Series
1.0 M pixels	ARTCAM-100KAI-USB3 Series



## Contents

1. Attention 3
2. Introduction6
3. Main Features 6
4. The Product7
5. Connect the Camera 8
6. Specifications 9
7. External Dimensions 11
8. Recommended PC13

## 1. Attention

#### ■About this manual

- 1. Before using the camera, please read this manual thoroughly.
- 2. Please keep this manual reachable and always refer to the contents when needed.
- 3. Please contact us if the manual is lost or damaged. We will provide an replacement.
- 4. We cannot guarantee the safety of improper uses of the camera.
- 5. For your safety, please follow the directions of this manual.
- 6. All contents are subject to change.
- 7. Images in this manual may have been simplified to be easier comprehended.
- 8. Please contact us if you find any unclear points or mistakes in this manual.
- 9. Quoting, copying or altering some or all parts of the manual without our permission is prohibited.
- 10. We are not responsible for any lost or damages on your profits due to the use of our products.
- 11. Please understand that our oversea branches do not provide maintenance or repair services.

#### ■About the Icons

To keep the safety of the user, other people and their properties, please pay attention to the following icons.



# Warning

If the user fails to follow the instruction, physical injury on human or damages on hardware may occur.



# Caution

If the user fails to follow the instruction, serious injury or death may occur.

#### ■For Safe Use



# Warning

•In following circumstances, please stop using the product and turn off the power immediately to prevent the risks of fires and electric shocks. If the product is defective, please contact us for repair or exchange. For your safety, please do not disassemble, modify or repair the camera on your own.

Please stop using the product and turn off the power immediately when:

- The product becomes smoky or gets extremely hot on the surface, or makes unusual smells or sounds.
- Foreign material or water gets into the product.
- · The product falls and becomes damaged.
- •Do not place the product on unstable surfaces. The product may be fallen and people may get hurt.



- •Do not expose the product to steam or fumes to avoid electric shocks and fires.
- •Do not leave the product in high temperature places such as inside of vehicles or under direct sunlight. High temperature may cause damages to the camera, or even cause fires.
- •Do not cover the product with cloth or other materials. The product may get extremely hot and the heat may cause deformations on the parts or even cause fires.
- •Please avoid dropping or shocking the product as the product may be damaged.
- •Do not touch the cable with a wet hand. Such action may cause electric shocks.
- •Please avoid continuously contacting the surface of the camera to your skin when the camera is being used. The surface temperature of the camera may cause burns.
- ■Other Notices
- •Please do not use the camera under strong lights such as sun light for a long period. Also please do not expose the camera under strong lights even when the product is not being used because the sensor might be damaged.

#### Maintenance

• Wipe the dirt on surface with soft cloth or tissue paper. Do not use alcohol, thinner or benzene to avoid damaging the surface paints.

#### Electro Magnetic Interference

•The camera may interference with electronic devices such as TV and radio. Please do not place the camera next to such equipment.

#### **■**Export Control

The Government of Japan controls military sensitive goods and technologies including relevant dual-use goods and technologies.

This product is a Catch-all Control item subject to the Foreign Exchange and Foreign Trade Act and its relevant legislations. Except for exporting to the 27 white countries designated in the Cabinet Order, export licenses are required if the products are going to be used for military use or if the end user of the product is related to all kinds of military activities. If your circumstances cause the need to apply export licenses, please notify us before you place orders. Also, please notify us in advance if the end users or purposes of use change after the purchase and thus cause the need to apply export licenses.

\*The 27 white countries not under the UNSC Arms Embargo:

Argentina, Australia, Austria, Belgium, Bulgaria, Canada, Czech Republic, Denmark, Finland, France, Germany, Greece, Hungary, Ireland, Italy, Republic of Korea, Luxemburg, Netherlands, New Zealand, Norway, Poland, Portugal, Spain, Sweden, Switzerland, United Kingdom, and United States

About the Japanese Security Export Controls, please refer to the webpage for Security Export Control Policy, The Ministry of Economy, Trade and Industry:

http://www.meti.go.jp/policy/anpo/englishpage.html

#### ■Guarantee

To save the environment, we do not issue warranty in printed format. Instead, all records of the warranty periods, delivery dates and the customer information are well kept in our system.

For more details, please refer to the sites below:

Hardware Warranty: http://www.artray.us/download/artray warranty.pdf

## 2. Introduction

ARTCAM-KAI-USB3 series is a series of high resolution cameras equipped with CCD image sensor of Truesense Imaging.

This series adopt USB3.0 interface, so the data can be delivered to PC directly without a capture board.

### 3. Main Features

#### USB3.0 Interface

This series is able to capture large amount of image data to PC directly without capture card or host adaptor card because USB3.0 interface is adopted. The USB3.0 interface can transfer broad data and is highly compatible to PC, which is expected to be standard of next generation PC.

#### · High pixel, High Quality

We provide high speed CCD cameras of a wide range of resolutions from 1.0 mega pixels to 29 mega pixels.

### Small and Light

Our cameras are small and light, thus can be easily installed according to your desires.

#### Varieties to Your Needs

We provide color, monochrome models to meet customers' needs.

#### Bounded Viewer Software

We provide the Viewer Software - ART-Viewer (Windows XP/Vista/7).

With this software, users can easily preview, save images and change camera settings.

## 2D Measurement & Filing Software(Optional)

Useful 2D measuring functions are available with the optional 2D Measuring & Filing Software - ART-MEASURE.

### Recording Software(Optional)

The optional recording software ART - REC allows the user to save movies in AVI format.

#### Software Development Kit(Optional)

For customer who prefers to create their own image processing software or use our camera with other applications, we provide SDK upon requests.

# 4. The Product

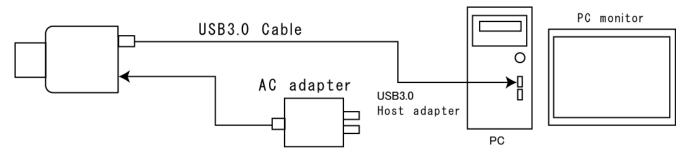
- 1) Camera
- 2) USB3.0 cable TYPE A-B connector 2m
- 3) AC Adapter
- 4) Introduction Booklet
- 5) Viewer software/Device Driver CD

## <Options>

- 1) C Mount lens
- 2) 2 Measurement & Filing Software [ART-MEASURE]
- 3) Recording Software [ART-REC]
- 4) Software Development Kit [ARTCCM-SDK]

# 5. Connect the Camera

## 5-1 How to connect a camera



## 5-2 Shutter Speed

Shutter speed can be changed on the standard viewer software ART-Viewer.

The shutter speed is set directly on the sensor register, so please refer to the following formulas for the real exposure time.

Model	Method
	Range: 1~1067(Exposure Time: 1/65289~1/50.8 sec)
100KAI-USB3 Series	Exposure Time=((1067 – Shutter Value)×739)+242)×0.025 [µsec]
	*at 40MHz
210KAI-USB3 Series	TBD
	Range : 1~1803(Exposure Time : 1/122137~1/12.5 sec)
410KAI-USB3 Series	Exposure Time= ((1803 – Shutter Value)×1419+262)×0.03125 [µsec]
	*at 32MHz
	Range : 1~2523(Exposure Time : 1/116788~1/6.64 sec)
810KAI-USB3 Series	Exposure Time= ((2523 – Shutter Value)×1911+274)×0.03125 [µsec]
	*at 32MHz
	Range: 1~3335(Exposure Time: 1/55363~1/3.46 sec)
1600KAI-USB3 Series	Exposure Time= ((3335 - Shutter Value)x2775+578)x0.03125 [µsec]
	*at 32MHz
	Range : 1~4455(Exposure Time : 1/22440~1/1.9 sec)
2900KAI-USB3 Series	Exposure Time= ((4455 – Shutter Valuex3775+1426)x0.03125 [µsec]
	*at 32MHz

# 6. Specifications

## 6-1 Color Model

	ARTCAM-100KAI-USB3	ARTCAM-210KAI-USB3	ARTCAM-410KAI-USB3
Sensor Type	CCD Color Image Sensor		
Active Pixels	1024(H)×1024(V)	1600(H)×1200(V)	2336(H)×1752(V)
Active Imager	5.63(H)×5.63 (V)mm	8.80(H)×6.60(V)mm	12.85(H)×9.64(V)mm
Size	1/2"	2/3"	1"
Scan Mode	Progressive Scan		
Pixel Size	5.5(H)×5.5(V)µm	5.5(H)×5.5(V)µm	5.5(H)×5.5(V)µm
Shutter Type	Global Shutter		
Color Filter Array	RGB Bayer Pattern		
Frame Rate	50.8fps	TBD	12.6fps
Shutter Speed	1/165289~1/50.8s	TBD	1/122137~1/12.5s
Interface	USB3.0 Bulk Transfer		
Synchronization	Internal Synchronization		
System			
Lens Mount	C Mount F Mount		F Mount
Power	DC5V(AC adapter)		
Power			
Consumption	Under Approx.20W		
A O A desiden	Input: AC100V		
AC Adapter	Output : DC5V 4A		
Ambient	Operating Temperature/Humidity: 0~35°C /10~80%(Non condensing)		
Conditions	Storage Temperature/Humidity: 0~60°C /10~95%(Non condensing)		
External	71.6(W)×61.5(H)×61.5(D)mm		71.6(W)×61.5(H)×84.7(D)mm
Dimensions	*Lens, tripod and cable not included		*Lens, tripod and cable not included
\\/oight	Approx.300g		Approx.440g
Weight	*Lens, tripod and cable not included		*Lens, tripod and cable not included

## 6-2 Color Model

	ARTCAM-810KAI-USB3	ARTCAM-1600KAI-USB3	ARTCAM-2900KAI-USB3
Sensor Type	CCD Color Image Sensor		
Active Pixels	3296(H)×2472(V)	4896(H)x3264(V)	6576(H)×4384(V)
Active Imager	18.13(H)×13.60(V)mm	26.93(H)×17.95(V)mm	36.17(H)×24.11(V)mm
Size	4/3"	APS-H size	35mm Full size
Scan Mode	Progressive Scan		
Pixel Size	5.5(H)×5.5(V)µm	5.5(H)×5.5(V)µm	5.5(H)×5.5(V)µm
Shutter Type	Global Shutter		
Color Filter Array	RGB Bayer Pattern		
Frame Rate	6.6fps	3.46fps	1.90fps
Shutter Speed	1/116788~1/6.64s	1/55363~1/3.46s	1/22440~1/1.9s
Interface	USB3.0 Bulk Transfer		
Synchronization	Internal Synchronization		
System			
Lens Mount	F Mount		
Power	DC5V(AC adapter)		
Power	Under Approx.20W		
Consumption			
AC Adoptor	Input: AC100V		
AC Adapter	Output: DC5V 4A		
Ambient	Operating Temperature/Humidity: 0~35°C /10~80%(Non condensing)		
Conditions	Storage Temperature/Humidity: 0~60°C /10~95%(Non condensing)		
External	71.6(W)x61.5(H)x84.7(D)mm		
Dimensions	*Lens, tripod and cable not included		
Weight	Approx.440g		
v v oigi it	*Lens, tripod and cable not included		

## 6-3 Monochrome Model

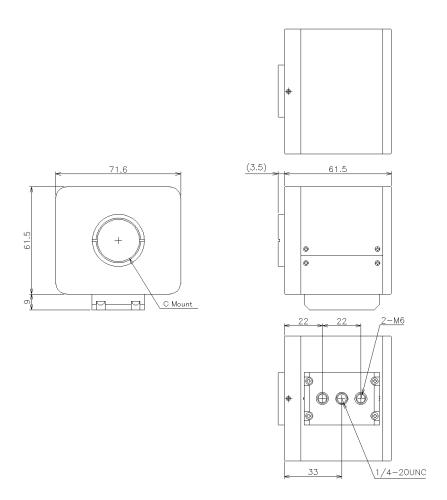
	ARTCAM-100KAI-BW-USB3	ARTCAM-210KAI-BW-USB3	ARTCAM-410KAI- BW-USB3
Sensor Type	CCD Monochrome Image Sensor		
Active Pixels	1024(H)×1024(V)	1600(H)×1200(V)	2336(H)×1752(V)
Active Imager	5.63(H)×5.63 (V)mm	8.80(H)×6.60(V)mm	12.85(H)×9.64(V)mm
Size	1/2"	2/3"	1"
Scan Mode	Progressive Scan		
Pixel Size	5.5(H)×5.5(V)µm	5.5(H)×5.5(V)µm	5.5(H)×5.5(V)µm
Shutter Type	Global Shutter		
Frame Rate	50.8fps	TBD	12.6fps
Shutter Speed	1/165289~1/50.8s	TBD	1/122137~1/12.5s
Interface	USB3.0 Bulk Transfer		
Synchronization	Internal Synchronization		
System			
Lens Mount	C Mount F Mount		F Mount
Power	DC5V(AC adapter)		
Power	Under Approx.20W		
Consumption			
AC Adoptor	Input: AC100V		
AC Adapter	Output: DC5V 4A		
Ambient	Operating Temperature/Humidity : 0~35°C/10~80%(Non condensing)		
Conditions	Storage Temperature/Humidity: 0~60°C /10~95%(Non condensing)		
External	71.6(W)×61.5(H)×61.5(D)mm		71.6(W)×61.5(H)×84.7(D)mm
Dimensions	*Lens, tripod and cable not included		*Lens, tripod and cable not included
Woight	Approx.300g		Approx.440g
Weight	*Lens, tripod and cable not included		*Lens, tripod and cable not included

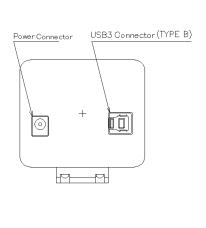
## 6-4 Monochrome Model

	ARTCAM-810KAI-BW-USB3	ARTCAM-1600KAI- BW-USB3	ARTCAM-2900KAI- BW-USB3
Sensor Type	CCD Monochrome Image Sensor		
Active Pixels	3296(H)×2472(V)	4896(H)×3264(V)	6576(H)×4384(V)
Active Imager	18.13(H)×13.60(V)mm	26.93(H)×17.95(V)mm	36.17(H)×24.11(V)mm
Size	4/3"	APS-H size	35mm Full size
Scan Mode		Progressive Scan	
Pixel Size	5.5(H)×5.5(V)µm	5.5(H)×5.5(V)µm	5.5(H)×5.5(V)µm
Shutter Type		Global Shutter	
Frame Rate	6.6fps	3.46fps	1.90fps
Shutter Speed	1/116788~1/6.64s	1/55363~1/3.46s	1/22440~1/1.9s
Interface	USB3.0 Bulk Transfer		
Synchronization	Internal Synchronization		
System			
Lens Mount	F Mount		
Power	DC5V(AC adapter)		
Power	Under Approx.20W		
Consumption			
AC Adapter	Input : AC100V Output : DC5V 4A		
, to reaptor			
Ambient	Operating Temperature/Humidity: 0~35°C/10~80%(Non condensing)		
Conditions	Storage Temperature/Humidity: 0~60°C /10~95%(Non condensing)		
External	71.6(W)×61.5(H)×84.7(D)mm		
Dimensions	*Lens, tripod and cable not included		
Weight	Approx.440g		
v v eigi it	*Lens, tripod and cable not included		

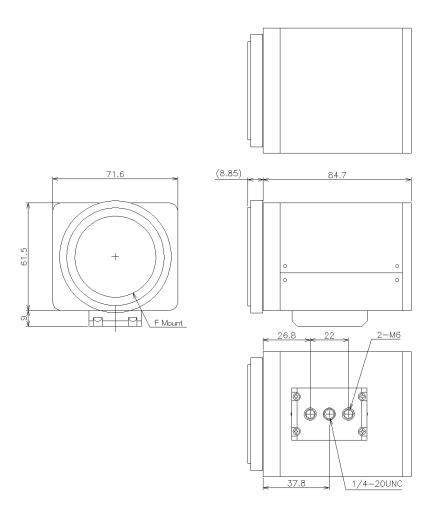
# 7. External Dimensions

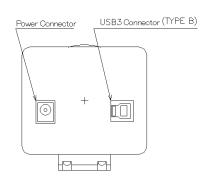
# 7-1 ARTCAM-100KAI-USB3/100KAI-BW-USB3 ARTCAM-210KAI-USB3/210KAI-BW-USB3





# 7-2 ARTCAM-410KAI-USB3/410KAI-BW-USB3 ARTCAM-810KAI-USB3/810KAI-BW-USB3 ARTCAM-1600KAI-USB3/1600KAI-BW-USB3 ARTCAM-2900KAI-USB3/2900KAI-BW-USB3





# 8. System Requirements

- 8-1 Recommended System Requirements
  - •Intel chip set, Southbridge above ICH6
  - ◆CPU: Intel Core2duo 2.4GHz or higher
  - •Memory: Above 512MB
  - •OS: Windows XP or above
- 8-2 Minimum System Requirements
  - •USB3.0 Enhanced Host Controller
  - •CPU: Intel Pentium4 1.7GHz or higher
  - Memory: Above 256MB
  - OS: Windows XP or above



# Caution

- ■Please refer the restrictions below when you use ARTCAM.
- (1)Recommended System requirements

If the system specifications are below the recommended requirements, it is possible that the camera may not reach the maximum speed.

#### (2) Use of other USB3.0 hardware

The data on our camera/converter is transferred in bulk mode. For this reason, when using our camera/converter, please avoid using other bulk transferred USB3.0 hardware such as Memory stick, External HDD, External DVD, CDROM and etc.

As a solution, we recommend to install a PCI USB host card to the PC and connect external USB hardware to this port only.

#### (3) USB3.0 cable Extension

We cannot guarantee the functionality of the USB3 camera if the user adopts USB3.0 extension cables or repeaters which are not confirmed by us. With the extension cables or repeaters, the bandwidth of transfer may differ, and thus caused malfunctions such as a low frame rate or recognition failure on the camera.

What may cause the problem is that the regulation of the power lines becomes not enough, and so causes impudence mismatch on data signals.

\*For the recommended extension cable, please contact our sales department. (TEL: +81-3-3389-5488)

ART 1-17-5 K

ARTRAY CO., LTD.

1-17-5 Kouenjikita, Suginami-ku, Tokyo 166-0002 Japan Tel: +81-3-3389-5488 Fax: +81-3-3389-5486

Email: sales@artray.us URL: www.artray.us

TUV 100 01 0310